

# **INDUSTRIAL DUCTING HOSE**

by Kuriyama





Kuriyama of America, Inc.





# **Index of Products by Series**

Accessories Compatibility Chart	25
Application Guide	5
CG <sup>™</sup> Series	13
Chemical Resistance Chart	27
Compliance Footnotes	26
Couplings and Accessories	24
EDB <sup>™</sup> Series	20–21
EDW <sup>™</sup> Series	20–21
Features & Advantages Catalog Icon Guide	4
Features & Advantages Guide by Hose Series	5
GT <sup>™</sup> Series	14
GTF <sup>™</sup> Series	15
GTFE™ Series	15
GTG <sup>™</sup> Series	14
HTNP2™ Series	18
HTS4000 Series	22–23
LK <sup>™</sup> Series	16
LKC <sup>™</sup> Series	16
SDH™ Series	19
Table of Contents	3
TMOD™ Series	17
URE-BK <sup>™</sup> Series	7
URE-CL™ Series	6
UREH-BK <sup>™</sup> Series	9
UREH-CL™ Series	
UV1 <sup>™</sup> Series	11
UVE™ Series	11
UVF <sup>™</sup> Series	10
UVFE™ Series	10
VID-CL™ Series	

# **Table of Contents**

muex
Application Guide5
Features & Advantages Catalog Icon Guide
Features & Advantages Guide by Hose Series
Polyurethane (TPU) Ducting Hoses
Urevac <sup>™</sup> UV1 <sup>™</sup> Series11
Urevac <sup>™</sup> Food UVF <sup>™</sup> Series10
Urevac <sup>™</sup> Food UVFE <sup>™</sup> Series10
Urevac <sup>™</sup> UVE <sup>™</sup> Series11
Urevent™ Black URE-BK™ Series
Urevent™ Clear URE-CL™ Series6
Urevent <sup>™</sup> Heavy Duty Clear UREH-CL <sup>™</sup> Series8
Urevent™ Heavy Duty Black UREH-BK Series
PVC & TPR Ducting Hoses
CG <sup>™</sup> Series13
GT <sup>™</sup> Series14
GTF <sup>™</sup> Series15
GTFE™ Series15
GTG <sup>™</sup> Series14
Lawn King <sup>™</sup> LK <sup>™</sup> Series
Lawn King <sup>™</sup> LKC <sup>™</sup> Series
Thermo-Duct™ TMOD™ Series
Vinylduct <sup>™</sup> Clear VID-CL <sup>™</sup> Series
PP, Neoprene, Silicone & Metal Ducting Hoses
Extendo-Duct® EDB™ Series
Extendo-Duct® EDW™ Series
HT4000 Series
Neo-Duct® HTNP2™ Series
SIL-Duct® SDH™ Series
Accessories Compatibility Chart
Cautionary Statement & Limited Warranty Back Cover
Chemical Resistance Chart27
Compliance Footnotes
Couplings and Accessories

# Features & Advantages Catalog Icon Guide



**Abrasion Resistant** – Indicates hoses designed to help resist internal wear caused by the transfer of abrasive materials.



**"Cold-Flex" Materials** – Indicates hoses designed to remain flexible in sub-zero temperatures.



**Easy Slide** – Indicates hoses with an external rigid helix designed to slide easily over rough surfaces. Easy-to-handle.



**Food Grade** – Indicates hoses which comply with applicable FDA requirements for food contact. Several of these hoses also meet USDA and 3-A requirements.



**High Temp Materials** – Indicates hoses designed for use at temperatures of 250°F (121°C) or above.



**Oil Resistant** – Indicates hoses which exhibit resistance to animal, vegetable and petroleum based oils.



**Static Dissipative** – Indicates hoses formulated with static dissipative compounds, or hoses containing a grounding wire, to help prevent the build-up of static electricity.



**Transparent Construction** – Indicates hoses with a transparent or semi-transparent tube. These hoses allow the user visual confirmation of material flow, and the ability to see if material or condensation has collected in the hose tube.



**Water** – Indicates hoses which can be used for freshwater and saltwater transfer.

# Features & Advantages Guide by Hose Series



# **Application Guide**

	TPU HOSES						PVC & TPR HOSES						MISC. HOSES			
APPLICATION	URE- BK	URE- CL	UREH- BK	UREH- CL	UV1/ UVE	UVF/ UVFE	CG/ CG-SL	GTF/ GTFE	GT/ GTG	LK	TMOD	VID- CL	EDB/ EDW	HTNP2	SDH	HT4000
Cable and hose bundle protection							~		~	~						~
Drain lines							~	~	~							
Ducting, ventilation & fume removal	~	~	~	~	~	~	~	~	~	~	~	~	~	V	~	~
Dust control	~	~	~	~	~	~	~	~	~	~	~	~	~	~	~	~
Food grade material handling		~		~		~		~				~				~
High temperature air handling											~			~	~	~
Insulation blowing	~	~	~		~			~	~							
Lavatory waste disposal	~	~	~													
Lawn and leaf collection	~	~	~	~	~				~	~		~				
Material handling - standard duty	~	~	~	~	~	~										~
Material handling - light duty	~	~	~	~	~	~		~	~	~	~	~		~		~
Mulch, bark, wood chips & other surfacing materials										~						
Oil mist venting	~	~	~	~	~	~										
Pharmaceutical product transfer		~		~		~		~								
Plastic process driers															~	~
Plastic processing equipment	~	~	~	~	~	~										
Street and parking lot sweepers	~	~	~	~												
Woodworking/Furniture dust & chip control	V	~	~	~					~		~	~				

















# **Urevent<sup>™</sup> Clear**URE-CL<sup>™</sup> Series

### Food Grade Polyurethane Ducting/ Material Handling Hose

#### **General Applications:**

- Concrete resurfacing dust collection
- Ducting, ventilation & fume removal
- Dust control
- Food grade material handling
- Insulation blowing

- Lavatory waste disposal
- Material handling standard duty
- Oil mist collection
- Pharmaceutical product transfer
- Woodworking, furniture dust & chip control





#### Construction:

0.030" thick ether polyurethane (TPU) hose with steel wire helix.

#### **Service Temperature Range:**

-65°F (-54°C) to +225°F (+107°C); intermittent service to +250°F (+121°C)\*

#### **Features and Advantages:**

- Durable & Lightweight Polyurethane Material

   Designed for wet or dry applications where abrasion is a factor. Provides longer hose life and lower operating costs versus similar rubber or PVC hoses.
- Steel Wire Helix Provides strength and allows for use at higher temperatures without risk of hose deformation. Wire can be grounded for static dissipation.
- Food Grade Material Hose compiles with applicable FDA requirements.
- Transparent Construction "See-the-flow".
   Allows for visual confirmation of material flow.
- "Cold-Flex" Material Hose remains flexible in sub-zero temperatures.
- Oil Resistant Polyurethane Resists most animal and petroleum based oils.
- Pthalate Free.

Nominal	Nominal Specifications														
	I	D	OD		Working	Vacuum	Min. Bending								
Series Number	(in)	(mm)	(in)	(mm)	Pressure (psi) @ 68°F	Rating (in Hg) @ 68°F	Radius (in) @ 68°F	Compression Ratio	Length/ Ctn (ft)	Weight (lbs/ft)					
URE-CL200	2	50.8	2.23	56.6	31	29	2	3:1	25	0.36					
URE-CL250	2 1/2	63.5	2.73	69.3	31	29	2	3:1	25	0.40					
URE-CL300	3	76.2	3.23	82.0	30	29	2.5	3:1	25	0.44					
URE-CL400	4	101.6	4.28	108.7	26	22	3.5	3:1	25	0.62					
URE-CL500	5	127.0	5.28	134.1	22	21	4.5	3:1	25	0.65					
URE-CL600	6	152.4	6.33	160.8	20	19	5.5	3:1	25	0.84					
URE-CL800	8	203.2	8.33	211.6	14	14	7	3:1	25	1.40					
URE-CL1000	10	255.0	10.33	262.4	11	6	8	3:1	25	1.93					
URE-CL1200	12	304.8	12.33	313.2	10	5	9	3:1	25	2.26					

NOTE: 50 Ft. lengths are available on special request. Contact Kuriyama customer service for pricing and lead time.

NOTE: Service life may vary depending on operating conditions and type of material being conveyed.

NOTE: For details of the following compliances, refer to footnotes listed on page 26.

\*Actual service temperature range is application dependent

**CAUTION:** This product is designed to dissipate static electricity when the metal wire is physically extracted and securely connected to ground, through the fitting or by other means.

BSE/TSE<sup>(02)</sup>, FDA<sup>(03)</sup>, Phthalate Free<sup>(05)</sup>, RoHS<sup>(06)</sup>
















## MADE IN THE USA

#### **Features and Advantages:**

Durable & Lightweight Polyurethane Material

 Designed for wet or dry applications where abrasion is a factor. Provides longer hose life and lower operating costs versus similar rubber or PVC hoses.

# **Urevent**<sup>™</sup> **Black** URE-BK<sup>™</sup> Series

# Polyurethane Ducting/Material Handling Hose

#### **General Applications:**

- Concrete resurfacing dust collection
- Ducting, ventilation & fume removal
- Dust control
- Insulation blowing
- Lavatory waste disposal
- Material handling standard duty
- Oil mist collection
- Woodworking, furniture dust & chip control

#### Construction:

0.030" thick ether polyurethane (TPU) hose with steel wire helix.

#### **Service Temperature Range:**

-65°F (-54°C) to +225°F (+107°C); intermittent service to +250°F (+121°C)\*

- Steel Wire Helix Provides strength and allows for use at higher temperatures without risk of hose deformation. Wire can be grounded for static dissipation.
- "Cold-Flex" Material Hose remains flexible in sub-zero temperatures.
- Oil Resistant Polyurethane Resists most animal and petroleum based oils.

Nominal	Nominal Specifications														
		D	OD		Working	Vacuum	Min. Bending								
Series Number	(in)	(mm)	(in)	(mm)	Pressure (psi) @ 68°F	Rating (in Hg) @ 68°F	Radius (in) @ 68°F	Compression Ratio	Length/ Ctn (ft)	Weight (lbs/ft)					
URE-BK200	2	50.8	2.23	56.6	31	29	2	3:1	25	0.36					
URE-BK250	2 1/2	63.5	2.73	69.3	31	29	2	3:1	25	0.40					
URE-BK300	3	76.2	3.23	82.0	30	29	2.5	3:1	25	0.44					
URE-BK400	4	101.6	4.28	108.7	26	22	3.5	3:1	25	0.62					
URE-BK500	5	127.0	5.28	134.1	22	21	4.5	3:1	25	0.65					
URE-BK600	6	152.4	6.33	160.8	20	19	5.5	3:1	25	0.84					
URE-BK800	8	203.2	8.33	211.6	14	14	7	3:1	25	1.40					
URE-BK1000	10	255.0	10.33	262.4	11	6	8	3:1	25	1.93					
URE-BK1200	12	304.8	12.33	313.2	10	5	9	3:1	25	2.26					

NOTE: 50 Ft. lengths are available on special request. Contact Kuriyama customer service for pricing and lead time.

NOTE: Service life may vary depending on operating conditions and type of material being conveyed.

NOTE: For details of the following compliances, refer to footnotes listed on page 26.

\*Actual service temperature range is application dependent

✓ CAUTION: This product is designed to dissipate static electricity when the metal wire is physically extracted and securely connected to ground, through the fitting or by other means.



















# **Urevent<sup>™</sup> HD**Heavy Duty Clear UREH-CL<sup>™</sup> Series

# Heavy Duty, Food Grade Polyurethane Ducting/Material Handling Hose

#### **General Applications:**

- Concrete resurfacing dust collection
- Ducting, ventilation & fume removal
- Dust control
- Food grade material handling
- Material handling standard duty
- Pharmaceutical product transfer
- Woodworking, furniture dust & chip control

#### **Construction:**

0.040" thick ether polyurethane (TPU) hose with steel wire helix.


#### **Service Temperature Range:**

-65°F (-54°C) to +225°F (+107°C); intermittent service to +250°F (+121°C)\*

#### **Features and Advantages:**

- Durable & Lightweight Polyurethane Material

   Designed for wet or dry applications where abrasion is a factor. Provides longer hose life and lower operating costs versus similar rubber or PVC hoses.
- Steel Wire Helix Provides strength and allows for use at higher temperatures without risk of hose deformation. Wire can be grounded for static dissipation.







- Food Grade Material Hose complies with applicable FDA requirements.
- Transparent Construction "See-the-flow".
   Allows for visual confirmation of material flow.
- "Cold-Flex" Material Hose remains flexible in sub-zero temperatures.
- Oil Resistant Polyurethane Tube Resists most animal and petroleum based oils.
- Pthalate Free.

Nominal Specifications														
	l	ID	OD		Working	Vacuum	Min. Bending							
Series Number	(in)	(mm)	(in)	(mm)	Pressure (psi) @ 68°F	Rating (in Hg) @ 68°F	Radius (in) @ 68°F	Compression Ratio	Length/ Ctn (ft)	Weight (lbs/ft)				
UREH-CL400	4	101.6	4.32	109.73	33	25	4	2:1	25	0.73				
UREH-CL500	5	127.0	5.32	135.13	31	22	5	2:1	25	0.84				
UREH-CL600	6	152.4	6.37	161.80	29	21	6	2:1	25	1.20				
UREH-CL800	8	203.2	8.37	212.60	22	16	7.5	2:1	25	1.67				
UREH-CL1000	10	255.0	10.37	263.40	21	9	9	2:1	25	2.03				
UREH-CL1200	12	304.8	12.23	310.64	16	7	10	2:1	25	2.47				

NOTE: 50 Ft. lengths are available on special request. Contact Kuriyama customer service for pricing and lead time.

NOTE: Service life may vary depending on operating conditions and type of material being conveyed.

NOTE: For details of the following compliances, refer to footnotes listed on page 26.

\*Actual service temperature range is application dependent

✓ CAUTION: This product is designed to dissipate static electricity when the metal wire is physically extracted and securely connected to ground, through the fitting or by other means.

BSE/TSE<sup>(02)</sup>, FDA<sup>(03)</sup>, Phthalate Free<sup>(05)</sup>, RoHS<sup>(06)</sup>

Because we continually examine ways to improve our products, we reserve the right to alter specifications or discontinue products without prior notice.
















# **Urevent<sup>™</sup> HD**Heavy Duty Black UREH-BK<sup>™</sup> Series

### Heavy Duty Polyurethane Ducting/ Material Handling Hose

#### **General Applications:**

- Concrete resurfacing dust collection
- Ducting, ventilation & fume removal
- Dust control
- Material handling standard duty
- Woodworking, furniture dust and chip control

#### **Construction:**

0.040" thick ether polyurethane (TPU) hose with steel wire helix.

#### **Service Temperature Range:**

-65°F (-54°C) to +225°F (+107°C); intermittent service to +250°F (+121°C)\*

#### **Features and Advantages:**

- Durable & Lightweight Polyurethane Material
- Designed for wet or dry applications where abrasion is a factor. Provides longer hose life and lower operating costs versus similar rubber or PVC hoses.
- Steel Wire Helix Provides strength and allows for use at higher temperatures without risk of hose deformation. Wire can be grounded for static dissipation.
- "Cold-Flex" Material Hose remains flexible in sub-zero temperatures.
- Oil Resistant Polyurethane Tube Resists most animal and petroleum based oils.
- Pthalate Free.

Nominal Specifications														
		D	OD		Working Vacuum		Min. Bending							
Series Number	(in)	(mm)	(in)	(mm)	Pressure (psi) @ 68°F	Rating (in Hg) @ 68°F	Podiuo (in)	Compression Ratio	Length/ Ctn (ft)	Weight (lbs/ft)				
UREH-BK400	4	101.6	4.32	109.73	33	25	4	2:1	25	0.73				
UREH-BK500	5	127.0	5.32	135.13	31	22	5	2:1	25	0.84				
UREH-BK600	6	152.4	6.37	161.80	29	21	6	2:1	25	1.20				
UREH-BK800	8	203.2	8.37	212.60	22	16	7.5	2:1	25	1.67				
UREH-BK1000	10	255.0	10.37	263.40	21	9	9	2:1	25	2.03				
UREH-BK1200	12	304.8	12.23	310.64	16	7	10	2:1	25	2.47				

NOTE: 50 Ft. lengths are available on special request. Contact Kuriyama customer service for pricing and lead time.

NOTE: Service life may vary depending on operating conditions and type of material being conveyed.

NOTE: For details of the following compliances, refer to footnotes listed on page 26.

\*Actual service temperature range is application dependent

✓ CAUTION: This product is designed to dissipate static electricity when the metal wire is physically extracted and securely connected to ground, through the fitting or by other means.

BSE/TSE<sup>(02)</sup>, Phthalate Free<sup>(05)</sup>, RoHS<sup>(06)</sup>















## **Urevac**<sup>™</sup> Food

## **UVF**<sup>™</sup> Series

Food Grade Polyurethane Ducting/Material Handling Hose



## **UVFE**<sup>™</sup> Series

Food Grade Polyurethane Ducting/Material Handling Hose with Grounding Wire

#### **General Applications:**

- Ducting, ventilation and fume removal
- Dust collection
- Food grade blower and ducting systems
- Food grade material handling standard duty
- Pharmaceutical product transfer

#### **Construction:**


Ester polyurethane (TPU) tube with rigid PVC helix and grounding wire (UVFE Series).

#### **Service Temperature Range:**

-40°F (-40°C) to +150°F (+65°C)\*

#### **Features and Advantages:**

- Durable Lightweight Polyurethane Tube Designed for dry applications where abrasion is a factor. Provides longer hose life and lower operating costs versus similar rubber or PVC hoses.
- Food Grade Materials Hose complies with applicable FDA<sup>(04)</sup> requirements. Hose approved by USDA<sup>(12)</sup> for use in meat and poultry plants.
- Grounding Wire (UVFE only) Multi-strand wire helps prevent the build-up of static electricity for added safety and to help keep material flowing smoothly.
   It's embedded within the rigid helix to prevent







- contamination of transferred materials.
- Transparent Construction "See-the-flow". Allows for visual confirmation of material flow.
- "Cold-Flex" Materials Hose remains flexible in sub-zero temperatures.
- Easy Slide Helix Exposed rigid helix design protects hose tube from cover wear, and allows hose to slide easily over rough surfaces. Easy-to-handle.
- Oil Resistant Polyurethane Hose Resists most animal and petroleum based oils.
- Phthalate Free.

Nomina	al Sp	<u>ecifi</u>	catio	ons							
Series	ı	D	OD		Working Pressure (psi)			uum   (in Hg)	Min. Bending	Standard Length	Weight (lbs/ft)
Number	(in)	(mm)	(in)	(mm)	68°F	104°F	68°F	104°F	Radius (in) @ 68°F	(ft)	(IDS/Tt)
UVF150	1 1/2	38.1	1.82	46.2	20	7	22	14	1	50	0.23
UVF200	2	50.8	2.39	60.7	15	6	21	12	1.5	50	0.32
UVF250	2 1/2	63.5	2.89	73.4	10	5	19	10	1.5	50	0.39
UVF300	3	76.2	3.46	87.9	10	5	18	10	2.5	50	0.55
UVF/UVFE400	4	101.6	4.50	114.3	8	4	13	8	3	50	0.77
UVF500	5	127.0	5.50	139.7	7	3	10	7	4	50	0.89
UVF600	6	152.4	6.54	166.1	6	3	7	5	5	50	1.15
UVF800	l a	203.2	8 59	218 1	4	2	5	3	7	50/20	1 75

NOTE: Service life may vary depending on operating conditions and type of material being conveyed.

NOTE: For details of the following compliances, refer to footnotes listed on page 26.

\*Actual service temperature range is application dependent.

✓ CAUTION: This product is designed to dissipate static electricity when the metal wire is physically extracted and securely connected to ground, through the fitting or by other means.

BSE/TSE<sup>(02)</sup>, FDA<sup>(03)</sup>, PHTHALATE FREE<sup>(05)</sup>, RoHS<sup>(06)</sup>, USDA<sup>(08)</sup>


















UV1

# Urevac™

### **UV1**<sup>™</sup> Series

**Polyurethane Ducting/ Material Handling Hose** 

## **UVE**<sup>™</sup> Series

**Polyurethane Ducting/ Material Handling Hose With Grounding Wire** 

#### **General Applications:**

- Concrete resurfacing dust collection
- Ducting, ventilation and fume removal
- Dust collection
- Insulation blowing
- Material chutes
- Material handling standard duty

#### **Construction:**

Ester polyurethane (TPU) tube with rigid PVC helix.

#### Service Temperature Range:

- -40°F (-40°C) to +150°F (+65°C)\*
- "Cold-Flex" Materials Hose remains flexible in subzero temperatures.
- Oil Resistant Polyurethane Tube Resists most animal and petroleum based oils.
- Grounding Wire (UVE only) Multi-strand wire helps prevent the build-up of static electricity for added safety and to help keep material flowing smoothly. It's embedded within the rigid helix to prevent contamination of transferred materials.
- Phthalate Free.

#### **Features and Advantages:**

- Durable Lightweight Polyurethane Tube Designed for dry applications where abrasion is a factor. Provides longer hose life and lower operating costs versus rubber or PVC hoses.
- Transparent Construction "See-the-flow." Allows for visual confirmation of material flow.
- Easy Slide Helix Rigid helix design protects hose tube from cover wear, and allows hose to slide easily over rough surfaces. Easy-to-handle.

Nomina	Nominal Specifications														
Series Number	II	D	OD		Working Pressure (psi)		Vacuum Rating (in Hg)		Min. Bending		ndard th (ft)	Weight			
ocites number	(in)	(mm)	(in)	(mm)	68°F	104°F	68°F	104°F	Radius (in) @ 68°F	UV1	UVE	(lbs/ft)			
UV1-150	1 1/2	38.1	1.82	46.2	20	7	22	14	0.75	50		0.23			
UV1/UVE-200	2	50.8	2.39	60.7	15	6	21	12	1.5	50	100	0.32			
UV1-250	2 1/2	63.5	2.89	73.4	10	5	19	10	1.5	50		0.39			
UV1/UVE-300	3	76.2	3.46	87.9	10	5	18	10	2.5	50	100	0.58			
UV1/UVE-400	4	101.6	4.50	114.3	8	4	13	8	3	50	100/50	0.77			
UV1-500	5	127.0	5.50	139.7	7	3	10	7	4	50		0.89			
UV1/UVE-600	6	152.4	6.54	166.1	6	3	7	5	5	50	100/50	1.15			
UV1/UVE-800	8	203.2	8.59	218.2	4	2	5	3	7	50	50	1.75			

NOTE: Service life may vary depending on operating conditions and type of material being conveyed.

NOTE: For details of the following compliances, refer to footnotes listed on page 26.

\*Actual service temperature range is application dependent.

**CAUTION:** This product is designed to dissipate static electricity when the embedded grounding wire is physically extracted and securely connected to ground, through the fitting or by other means.

#### PHTHALATE FREE<sup>(05)</sup>. RoHS<sup>(06)</sup>















VID-CL<sup>™</sup> Series Food Grade PVC Ducting/ Material Handling Hose

#### General Applications:

- Ducting, ventilation & fume removal
- Dust control
- Food grade material handling
- Lawn and leaf collection
- Material handling light duty

#### **Construction:**

0.025" thick PVC hose with steel wire helix.

#### **Service Temperature Range:**

-20°F (-29°C) to +180°F (+82°C)\*

#### **Features and Advantages:**

- •Steel Wire Helix Highly durable steel wire provides strength and allows for use at higher temperatures without risk of hose deformation. Wire can be grounded for static dissipation.
- Food Grade Material Hose compiles with applicable FDA requirements.







- •UL Information The clear PVC plastic material has been tested and conforms to UL94V-0.
- Transparent Construction "See-the-flow". Allows for visual confirmation of material flow.
- Phthalate Free.

Nominal Specifications														
	l I	D	OD		Working	Vacuum	Min. Bending							
Series Number	(in)	(mm)	(in)	(mm)	Pressure (psi) @ 68°F	Rating (in Hg) @ 68°F	Radius (in) @ 68°F	Compression Ratio	Length/ Ctn (ft)	Weight (lbs/ft)				
VID-CL200	2	50.8	2.23	56.6	28	29	2	3:1	25	0.36				
VID-CL250	2 1/2	63.5	2.73	69.3	24	29	2	3:1	25	0.40				
VID-CL300	3	76.2	3.23	82.0	20	26	2.5	3:1	25	0.44				
VID-CL400	4	101.6	4.28	108.7	18	22	3.5	3:1	25	0.62				
VID-CL500	5	127.0	5.28	134.1	16	21	4.5	3:1	25	0.65				
VID-CL600	6	152.4	6.33	160.8	14	19	5.5	3:1	25	0.84				
VID-CL800	8	203.2	8.33	211.6	10	14	6.5	3:1	25	1.40				
VID-CL1000	10	255.0	10.33	262.4	9	6	7	4:1	25	1.93				
VID-CL1200	12	304.8	12.33	313.2	8	5	8.5	4:1	25	2.26				

NOTE: 50 Ft. lengths are available on special request. Contact Kuriyama customer service for pricing and lead time.

NOTE: Service life may vary depending on operating conditions and type of material being conveyed.

NOTE: For details of the following compliances, refer to footnotes listed on page 26.

\*Actual service temperature range is application dependent.

✓ CAUTION: This product is designed to dissipate static electricity when the embedded grounding wire is physically extracted and securely connected to ground, through the fitting or by other means.

BSE/TSE $^{(O2)}$ , FDA $^{(O3)}$ , Phthalate Free $^{(O5)}$ , RoHS $^{(O6)}$ , UL94V-O $^{(O7)}$ 

Because we continually examine ways to improve our products, we reserve the right to alter specifications or discontinue products without prior notice.











## **CG**<sup>™</sup> Series

# **Light Weight PVC Ducting Hose**

#### **General Applications:**

- Dust collection
- Ducting, ventilation and fume removal
- Washing machine drain hose

#### **Construction:**

PVC tube with rigid PVC helix.

#### **Service Temperature Range:**

-4°F (-20°C) to +150°F (+65°C)\*

#### **Features and Advantages:**

- Transparent Construction "See-the-flow."
   Allows for visual confiurmation of material flow.
- Easy Slide Helix Rigid helix design protects hose tube from cover wear, and allows hose to slide easily over rough surfaces. Easy-to-handle.

#### **Nominal Specifications** Working Vacuum Min. ID OD. **Standard** Pressure (psi) Rating (in Hg) Weight **Bending** Series Number Length Radius (in) (lbs/ft) (ft) 68°F 104°E 68°F 104°F (in) (mm) (in) (mm) @ 68°F CG200 2 50.8 2.30 58.4 12 5 6 10 2 100 0.28 2 CG238 2 3/8 60.3 2.76 70.1 12 6 10 5 100 0.38 CG250 2 1/2 63.5 2.81 71.3 10 5 8 4 2 100 0.39 CG300 3 76.2 3.35 85.0 8 4 7 3 3 100 0.45 CG350 3 1/2 97.4 3 3 88.9 3.83 8 4 7 100 0.51 3 CG400 102.4 4.39 111.4 6 3 100 0.64

NOTE: Service life may vary depending on operating conditions and type of material being conveyed.

NOTE: For details of the following compliances, refer to footnotes listed on page 26.

<sup>\*</sup>Actual service temperature range is application dependent.











# PVC Ducting/Material Handling Hose

#### **General Applications:**

- Cable protection
- Drain lines
- Ducting, ventilation and fume removal
- Dust collection
- Material handling light duty

#### **Construction:**

PVC tube with rigid PVC helix.

#### **Service Temperature Range:**

-4°F (-20°C) to +150°F (+65°C)\*

#### **Features and Advantages:**

- Transparent Construction (GT series only) –
   "See-the-flow." Allows for visual confirmation of material flow.
- Easy Slide Helix Rigid helix design protects hose tube from cover wear, and allows hose to slide easily over rough surfaces. Easy-to-handle.
- Anti-Microbial Tube (GTG series only) Inhibits growth of bacteria, fungi, mold and yeast.
- Phthalate Free.



MADE IN THE

Nominal Specifications														
Series Number	II	D	OD		Working Pressure (psi)		Vacuum Rating (in Hg)		Min. Bending Radius (in)	Standard Length	Weight			
oorioo Hamboi	(in)	(mm)	(in)	(mm)	68°F	104°F	68°F	104°F	@ 68°F	(ft)	(lbs/ft)			
GT/GTG150	1 1/2	38.1	1.82	46.2	20	7	22	14	1	100/50	0.23			
GT/GTG200	2	50.8	2.39	60.8	15	6	21	12	2	100/50	0.30			
GT238	2 3/8	60.6	2.76	70.1	12	6	20	11	2	100	0.38			
GT/GTG250	2 1/2	63.5	2.89	73.4	10	5	19	10	2	100/50	0.39			
GT/GTG300	3	76.2	3.46	87.9	10	5	18	10	3	100/50	0.50			
GT350	3 1/2	88.9	4.02	102.0	9	4	15	8	3	100/50	0.68			
GT400	4	101.6	4.50	114.3	8	4	13	7	3	100/50	0.77			
GT500	5	127.0	5.50	139.7	7	3	10	6	5	100/50	0.91			
GT600	6	152.4	6.54	166.1	6	3	7	5	6	100/50	1.08			
GT800	8	203.2	8.59	218.2	4	2	5	3	8	50	1.74			
GT1000	10	254.0	11.68	296.6	2	_	2	_	10	50	2.70			

NOTE: Service life may vary depending on operating conditions and type of material being conveyed.

**NOTE:** For details of the following compliances, refer to footnotes listed on page 26.

<sup>\*</sup>Actual service temperature range is application dependent.















**GTF** 

**GTFE** 

## **GTF**<sup>™</sup> Series Food Grade PVC Ducting/ **Material Handling Hose**

**GTFE**<sup>™</sup> Series Food Grade PVC Ducting/ **Material Handling Hose** with Grounding Wire

#### **General Applications:**

- Ducting, ventilation and fume removal
- Food grade blower and ducting systems
- Material handling light duty
- Pharmaceutical product transfer

#### **Construction:**

PVC tube with rigid PVC helix and grounding wire (GTFE Series).

#### **Service Temperature Range:**

-4°F (-20°C) to +150°F (+65°C)\*

- Transparent Construction "See-the-flow." Allows for visual confirmation of material flow.
- Easy Slide Helix Exposed rigid helix design protects hose tube from cover wear, and allows hose to slide easily over rough surfaces. Easy-tohandle.
- Phthalate free.

#### **Features and Advantages:**

MADE IN THE

- Food Grade Materials Hose complies with applicable FDA(03) and 3-A(01) requirements. Hose approved by USDA(11) (GTF only) for use in meat and poultry plants.
- Grounding Wire (GTFE only) Multi-strand wire helps prevent the build-up of static electricity for added safety and to help keep material flowing smoothly. It's embedded within the rigid helix to prevent contamination of transferred materials.

Nominal Specifications														
Series Number	II	D	OD		Working Pressure (psi)		Vacuum Rating (in Hg)		Min. Bending	Standard Length	Weight			
Series Mulliper	(in)	(mm)	(in)	(mm)	68°F	104°F	68°F	104°F	Radius (in) @ 68°F	(ft)	(lbs/ft)			
GTF/GTFE150	1 1/2	38.1	1.82	46.2	20	7	22	14	1	100	0.23			
GTF/GTFE200	2	50.8	2.39	60.8	15	6	21	12	2	100	0.30			
GTF/GTFE250	2 1/2	63.5	2.89	73.4	10	5	19	10	2	100	0.39			
GTF/GTFE300	3	76.2	3.46	87.9	10	5	18	10	3	100/50	0.50			
GTF/GTFE400	4	101.6	4.50	114.3	8	4	13	7	3	100/50	0.77			
GTF/GTFE600	6	152.4	6.54	166.1	6	3	7	5	6	50	1.08			
GTF/GTFE800	8	203.2	8.59	218.2	4	2	5	3	8	50	1.74			

NOTE: Service life may vary depending on operating conditions and type of material being conveyed. Not for liquid handling use. NOTE: For details of the following compliances, refer to footnotes listed on page 26.

3A<sup>(01)</sup>. BSE/TSE<sup>(02)</sup>. FDA<sup>(04)</sup>. PHTHALATE FREE<sup>(05)</sup>. RoHS<sup>(06)</sup>. USDA<sup>(08)</sup>

KFDHCA0119

<sup>\*</sup>Actual service temperature range is application dependent.

<sup>✓</sup> CAUTION: This product is designed to dissipate static electricity when the embedded grounding wire is physically extracted and securely connected to ground, through the fitting or by other means.













# Lawn King<sup>™</sup> LK<sup>™</sup> Series LKC<sup>™</sup> Series

PVC Ducting/Material Handling Hose

#### **General Applications:**

- Dust collection
- Lawn and leaf collection
- Material handling light duty

#### **Construction:**

PVC tube with rigid PVC helix.

#### **Service Temperature Range:**

-20°F (-29°C) to +150°F (+65°C)\*

#### **Features and Advantages:**

- "Cold-Flex" Materials Hose remains flexible in sub-zero temperatures.
- Transparent Construction (LKC series only) –
   "See-the-flow." Allows for visual confirmation of
   material flow.
- Easy Slide Helix Rigid helix design protects hose tube from cover wear, and allows hose to slide easily over rough surfaces. Easy-to-handle.
- Phthalate Free.







Nominal Specifications											
Series Number	ID		OD		Working Pressure (psi)		Vacuum Rating (in Hg)		Min. Bending Radius (in)	Standard Length	Weight
oches number	(in)	(mm)	(in)	(mm)	68°F	104°F	68°F	104°F	@ 68°F	(ft)	(lbs/ft)
LK/LKC400	4	101.6	4.57	114.8	8	4	13	7	3	100/50	0.85
LKC500	5	128.0	5.55	141.0	7	3	10	6	5	100	0.93
LK/LKC600	6	152.4	6.63	168.3	6	3	7	5	6	100/50	1.34
LKC700	7	177.8	7.56	192.0	4	2	6	4	7	50	1.53
LK/LKC800	8	203.2	8.63	219.3	4	2	5	3	8	50/25	2.00

NOTE: Service life may vary depending on operating conditions and type of material being conveyed.

NOTE: For details of the following compliances, refer to footnotes listed on page 26.

<sup>\*</sup>Actual service temperature range is application dependent.















#### **Features and Advantages:**

- Thermoplastic Rubber (TPR) Material Combines the chemical resistant properties of PVC with the flexibility of rubber to handle a wide variety of ducting or light material handling applications, especially ones when high cycle strength is required.
- Chemical Resistant Excellent resistance to a wide variety of industrial chemicals.<sup>†</sup>

# Thermo-Duct<sup>™</sup> **TMOD™** Series

### Thermoplastic Rubber Ducting/Material **Handling Hose**

#### **General Applications:**

- Chemical vapor exhausting<sup>†</sup>
- Ducting, ventilation and fume removal
- Dust control
- High temperature air handling

#### **Construction:**

Thermoplastic rubber (TPR) hose with steel wire

#### **Service Temperature Range:**

-60°F (-51°C) to +275°F (+135°C); intermittent service to +300°F (+149°C)\*

- Steel Wire Helix Highly durable steel wire provides strength and allows for use at higher temperatures without risk of hose deformation. Wire can be grounded for static dissipation.
- "Cold-Flex" Material Hose remains flexible in sub-zero temperatures.

Nominal S	pecific	ations					
Series Number	ID (in)	ID (mm)	Min. Bend Radius (in) @ 68°F	Max. W.P. (PSI) @ 68°F	Vacuum Rating (in Hg) @ 68°F	Length/Ctn. (ft)	Weight (lbs/ft)
TMOD200	2	50.8	1	60	27	25	0.22
TMOD250	21/2	63.5	1.5	60	27	25	0.29
TMOD300	3	76.2	1.5	40	27	25	0.30
TMOD400	4	101.6	1.5	40	27	25	0.47
TMOD500	5	127.0	2.4	40	24	25	0.61
TMOD600	6	152.4	2.8	40	11	25	0.71
TMOD800	8	203.2	4.2	40	16	25	1.62
TM0D1000	10	254.0	5.7	32	16	25	1.86
TM0D1200	12	304.8	5	25	14	25	2.05
TM0D1400	14	355.6	5	24	9	25	2.20

NOTE: 50 Ft. lengths are available on special request. Contact Kuriyama customer service for pricing and lead time.

NOTE: Service life may vary depending on operating conditions and type of material being conveyed.

NOTE: For details of the following compliances, refer to footnotes listed on page 26.

#### \*Actual service temperature range is application dependent.

✓ CAUTION: This product is designed to dissipate static electricity when the metal wire is physically extracted and securely connected to ground, through the fitting or by other means.

† CAUTION: Before using any hose, the user is responsible for determining it's suitability for the intended application. Therefore, the user assumes all risk and responsibility for determining the suitability of any hose for handling any chemical or chemicals.















# Neoprene Coated, Two-Ply Polyester Ducting Hose

#### **General Applications:**

- Ducting, ventilation & fume removal
- Dust control
- High temperature air handling
- Material handling light duty

#### **Construction:**

Neoprene coated, two-ply polyester hose with steel wire helix.

#### Service Temperature Range:

-65°F (-54°C) to +250°F (+127°C)\*

#### **Features and Advantages:**

- Neoprene Coated Polyester Material Heat and flame resistant tube well suited for air handling and fume control. More durable than double-ply cotton hoses, exhibiting good crush resistance and tensile strength.
- Steel Wire Helix Highly durable steel wire provides strength and allows for use at higher temperatures without risk of hose deformation.
   Wire can be grounded for static dissipation.



- UL Information The Neoprene coated Polyester material has been tested and conforms to UL94V-0.
- "Cold-Flex" Material Hose remains flexible in sub-zero temperatures.

<b>Nominal S</b>	Nominal Specifications								
Series Number	ID (in)	ID (mm)	Min. Bend Radius (in) @ 68°F	Max. W.P. (PSI) @ 68°F	Length/ Ctn (ft)	Weight (lbs/ft)			
HTNP2-150	1 1/2	38.1	2.6	32	25	0.16			
HTNP2-200	2	50.8	3.5	30	25	0.22			
HTNP2-250	2 1/2	63.5	4	28	25	0.28			
HTNP2-300	3	76.2	5	25	25	0.33			
HTNP2-350	3 1/2	88.9	5.7	24	25	0.42			
HTNP2-400	4	101.6	6.5	23	25	0.48			
HTNP2-500	5	127.0	7.5	22	25	0.61			
HTNP2-600	6	152.4	9	21	25	0.70			
HTNP2-700	7	177.8	9.5	20	25	0.92			
HTNP2-800	8	203.2	10	19	25	1.04			
HTNP2-1000	10	254.0	11	18	25	1.36			
HTNP2-1200	12	304.8	13.5	17	25	1.85			
HTNP2-1400	14	355.6	15.5	16	25	2.10			
HTNP2-1600	16	406.4	18.5	15	25	2.40			
HTNP2-1800	18	457.2	22	6	25	2.70			
HTNP2-2000	20	508.0	24	4	25	3.00			

NOTE: 50 Ft. lengths are available on special request. Contact Kuriyama customer service for pricing and lead time.

NOTE: Service life may vary depending on operating conditions and type of material being conveyed.

NOTE: For details of the following compliances, refer to footnotes listed on page 26.

\*Actual service temperature range is application dependent

**CAUTION:** This product is designed to dissipate static electricity when the metal wire is physically extracted and securely connected to ground, through the fitting or by other means.

RoHS<sup>(06)</sup>, UL94V-O<sup>(07)</sup>











## SIL-Duct®

## **SDH™** Series

Silicone Coated, Two-Ply, Woven Fiberglass Ducting Hose With Chemically Treated Steel Wire Helix

#### **General Applications:**

- Ducting, ventilation & fume removal
- High temperature air handling
- Dust control
- Plastic processing dryers

#### **Construction:**

Silicone coated, two-ply, woven fiberglass hose with steel wire helix and double continuous filament, silicone treated fiberglass cord.

#### **Service Temperature Range:**

-80°F (-62°C) to +500°F (+260°C); intermittent service to +600°F (+316°C)\*

- Easy Installation Light weight and highly kink resistant construction allows for easy installation in tight spaces requiring multiple bends.
- Steel Wire Helix Highly durable steel wire provides strength and allows for use at higher temperatures without risk of hose deformation. Wire can be grounded for static dissipation.

#### **Features and Advantages:**

- Silicone Coated, Woven Fiberglass Material Vulcanized for high durability and long service life. Well suited for air handling and fume control at both high and low temperatures extremes.
- Smooth Air Flow with Minimum Friction Loss Internal ply and narrow pitch helix allow for a tight bend radius while still maintaining smooth air flow. Other similar hoses create restricted inside diameter in bends or axial compression.

Nomin	Nominal Specifications										
Series Number	ID (in)	ID (mm)	Min. Bend Radius (in) @ 68°F	Wall Thickness (in)	Max WP (psi) @ 68°F	Vacuum Rating (in Hg) @ 68°F	Max Leakage CFM	Cuff Length (in)	Length/ Ctn (ft)	Weight (lbs/ft)	
SDH-100	1	25.4	1	0.07	60	Full	0.015	1 1/2	12	0.13	
SDH-125	1 1/4	31.7	1.3	0.07	60	Full	0.015	1 1/2	12	0.16	
SDH-150	1 1/2	38.1	1.5	0.07	55	26	0.015	1 1/2	12	0.19	
SDH-175	1 3/4	44.5	1.8	0.07	55	26	0.020	1 1/2	12	0.22	
SDH-200	2	50.8	2	0.07	50	20	0.020	1 1/2	12	0.25	
SDH-250	2 1/2	63.5	2.5	0.07	45	16	0.025	1 1/2	12	0.31	
SDH-300	3	76.2	3	0.07	45	14	0.030	1 1/2	12	0.39	
SDH-350	3 1/2	88.9	3.5	0.07	40	12	0.035	1 1/2	12	0.45	
SDH-400	4	101.6	4	0.08	40	10	0.040	1 1/2	12	0.53	
SDH-450	4 1/2	114.3	4.5	0.08	35	8	0.050	1 1/2	12	0.60	
SDH-500	5	107.0	5	0.08	35	8	0.060	2	12	0.67	
SDH-600	6	152.4	6	0.09	30	6	0.100	2	12	0.81	
SDH-800	8	203.2	8	0.11	15	6	0.150	2	12	1.11	

NOTE: Service life may vary depending on operating conditions and type of material being conveyed.

NOTE: For details of the following compliances, refer to footnotes listed on page 26.

\*Actual service temperature range is application dependent

**CAUTION:** This product is designed to dissipate static electricity when the metal wire is physically extracted and securely connected to ground, through the fitting or by other means.

#### RnHS(06)

Because we continually examine ways to improve our products, we reserve the right to alter specifications or discontinue products without prior notice.

# Tearner

# Extendo-Duct® EDB™ Series EDW™ Series

# Extendible/Contractible, Self-Supporting Polypropylene Ducting Hose

#### **General Applications:**

- Air conditioning, spot cooling and heating systems
- Clean room and chemical fume exhaust
- Ducting, ventilation & fume removal
- Dust control
- Not for liquid handling use
- OEM equipment applications

#### **Construction:**

Extendable/contractible polypropylene tube with coated steel wire helix.

#### **Service Temperature Range:**

-4°F (-20°C) to +175°F (+80°C)\*

#### **Features and Advantages:**

- Polypropylene Tube Inert polypropylene material produces no off-gassing and is resistant to a wide variety of chemical fumes, making it ideal for a wide variety of clean room and fume exhaust applications.
- Extendible and Contractible Hose extends easily and can be contracted to approximately one-third of full extended length for storage, shipping or where the full length is not required.
- Self-supporting Unique construction allows the hose to maintain it shape and support itself once positioned.





 Interlock Construction – Two sections can be joined by twisting them together. No mender required.



applications.



Nom	Nominal Specifications															
Series	Number	ı	ID		ID		ID OD		Pres	Working Pressure (psi)		uum ting Hg)	Min. Bending Radius (in)	Length/ Ctn (ft)	Approx. Contracted Shipping Length	Weight (lbs/ft) Hose Only
Brown	White	(in)	(mm)	(in)	(mm)	68°F	104°F	68°F	104°F	@ 68°F		Hose Only (in)				
EDB-150	EDW-150	11/2	37.5	1.63	41.5	20	7	22	14	1.2	20	85	0.10			
EDB-200	EDW-200	2	53.5	2.26	57.5	13	6	21	12	1.6	20	82	0.12			
EDB-250	EDW-250	2 1/2	67.0	2.80	71.0	10	5	19	10	2.0	20	72	0.16			
EDB-300	EDW-300	3	76.5	3.17	80.5	10	5	18	10	2.3	20	72	0.18			
EDB-400	EDW-400	4	102.0	4.17	106.0	8	4	13	7	3.0	20	70	0.23			
EDB-500	EDW-500	5	127.5	5.18	131.5	7	3	10	6	4.3	20	70	0.27			
EDB-600	EDW-600	6	155.0	6.26	159.0	6	3	7	5	5.1	20	70	0.33			

**NOTE:** Service life may vary depending on operating conditions and type of material being conveyed.

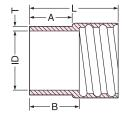
<sup>\*</sup>Actual service temperature range is application dependent







CMCW<sup>™</sup> Series Cuff

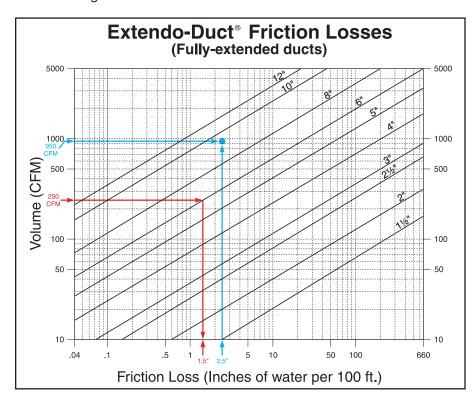


	Custom Molded Cuffs <sup>†</sup>								
Part Number		ID (in)	L Total Length	A Cuff Length	B Cuff Length	T Thickness (mm)			
Brown	White	(in)	(in)	Outside (in)	Outside (in)	, ,			
CMCB-150	CMCW-150	1 1/2	2.76	1.38	1.57	3			
CMCB-200	CMCW-200	2	2.76	1.38	1.57	3			
CMCB-250	CMCW-250	2 1/2	2.76	1.38	1.57	3			
CMCB-300	CMCW-300	3	3.15	1.57	1.77	3			
CMCB-400	CMCW-400	4	3.54	1.77	1.97	3			
CMCB-500	CMCW-500	5	3.74	1.77	1.93	3.5			
CMCB-600	CMCW-600	6	3.94	1.77	2.17	3			

<sup>†</sup> Molded cuffs are an additional purchase option. Material: EPT Rubber.

#### Extendo-Duct® Selection and Performance

The chart below provides the means by which friction losses resulting from airflow through any length of a given diameter of Extendo-Duct® hose can be calculated. The chart can also be used to aid in selecting the proper diameter Extendo-Duct® for use in an application, or for calculating the volume of air which will be delivered at the end of the hose. It should be noted that this chart is the result of laboratory tests performed on fully-extended lengths of Extendo-Duct®.



#### **Calculating friction loss**

The application requires 250 CFM and a 20 foot run of Extendo-Duct®. What would be the friction loss through a 6" diameter hose?

Draw a horizontal line at the desired CFM. Draw a vertical line downward from the point at which this horizontal line intersects the diagonal line for the desired hose diameter. Read the friction loss per 100 feet. Multiply this value by the hose length divided by 100.

In our example (shown in red on the graph): the vertical line drawn at the point of intersection of the horizontal 250 CFM line and the 6" dia. hose line shows 1.5" friction loss for 100 ft. of hose. Since the length is 20 ft., multiply the friction loss for 100 ft. by .20. The result is 0.3" friction loss.

#### Selecting the proper size Extendo-Duct®

A 60 ft. length of Extendo-Duct® is required to supply 950 CFM. The fan is capable of providing 1.5" SP. What size hose should be selected?

Draw a horizontal line at the desired CFM. Draw a vertical line upward from the appropriate spot on the horizontal axis. The proper hose selection is shown by the slanted line immediately to the left of the point at which the horizontal and vertical lines intersect.

In our example (shown in blue): 1.5" SP/ (60/100) = 2.5". The vertical line drawn at 2.5" intersects the horizontal line drawn at 950 CFM between the 8" and 10" hose lines. The 10" hose should be used.

## HOSE TEC® TOUGH METAL HOSE™











# Rough Bore (unlined) Interlocked Metal Hose HTS4000 Series HTG4000 Series

#### **General Applications:**

- Abrasive material handling
- BOP (Blow out Protection) for hydraulic, cryogenic and other high pressure hoses
- Bulk truck and railcar unloading
- Dry bulk transfer
- Fly ash and soda handling
- Grain handling
- Protective armor/shielding for hoses
- Transfer of high temperature air, gasses and materials
- Truck tailpipe exhaust
- Vacuum trucks and equipment

#### Construction:

A single strip of galvanized or 304 stainless steel wound into a interlocked metal hose, with or without packing materials.

#### **Max Service Temperature:**

• Galvanized: to +750°F (+399°C)

• Stainless: to +1,500°F (+816°C)



#### **Features and Advantages:**

- Conductive prevents the build-up of static electricity eliminating the risk of "hose arcing".
- Flexible corrugations allow for greater flexibility than lined metal hose.
- Abrasion Resistant and Durable steel construction resists damage from abrasive and damaging materials.
- Corrosion Resistant (Stainless Only) 304 stainless version resists corrosion making it resistant to the elements.
- Heat Resistant can withstand very high temperatures allowing for the transfer of hot materials.
- Full Vacuum.

Nominal Specifications									
Weight	Series Number	Material	Wall Thickness (in)	Max Service Temp (°F)					
Fytro Light Woight	HTG4100	Galvanized Steel	0.0110	750					
Extra Light Weight	HTS4100	304 Stainless Steel	0.0110	1,500					
Light Weight	HTG4150	Galvanized Steel	0.0150	750					
Light Weight	HTS4150	304 Stainless Steel	0.0150	1,500					
Medium Weight	HTG4200	Galvanized Steel	0.0185	750					
	HTS4200	304 Stainless Steel	0.0185	1,500					

Please refer to the back page for the location of your nearest warehouse for availability of products/sizes shown.





# Rough Bore (unlined) Interlocked Metal Hose HTS4000 Series HTG4000 Series

Nomina	l Specifica	ntions				
	HTG4		HTG4 HTS4		HTG4	
Hose Size	Extra Ligh	t Weight	Light W	eight eight	Med. W	leight
ID (in)	Min Inside Bend Radius (in)	Weight (lbs/ft)	Min Inside Bend Radius (in)	Weight (lbs/ft)	Min Inside Bend Radius (in)	Weight (lbs/ft)
1 3/8	4.25	0.45	5.00	0.60		_
1 1/2	4.75	0.50	5.50	0.70	6.00	1.00
1 5/8	5.00	0.54	5.75	0.75	6.50	1.05
1 3/4	5.25	0.58	6.00	0.80	7.00	1.10
1 7/8	5.50	0.62	6.25	0.85	7.50	1.20
2	6.00	0.70	6.50	0.90	8.00	1.30
2 1/4	6.75	0.75	7.25	1.10	8.50	1.45
2 1/2	7.50	0.80	8.00	1.20	9.00	1.60
2 3/4	8.75	0.90	8.25	1.30	10.00	1.80
3	10.00	1.00	10.50	1.40	11.00	2.00
3 1/4	10.50	1.10	11.25	1.50	12.00	2.10
3 1/2	11.00	1.20	12.00	1.60	12.50	2.30
4	12.50	1.40	13.50	1.80	14.50	2.60
4 1/2	14.00	1.50	15.00	2.00	16.00	2.90
5	15.00	1.70	16.00	2.30	17.00	3.00
5 1/4	16.00	1.80	17.25	2.40	18.00	3.15
5 1/2	17.50	1.90	18.50	2.50	19.50	3.30
6	20.00	2.00	21.00	2.70	22.00	3.60
6 1/4	20.50	2.10	21.50	2.80	23.00	3.75
6 1/2	21.00	2.20	22.00	2.95	23.50	3.90
7	22.00	2.40	23.00	3.20	25.00	4.20
7 1/4	23.00	2.50	23.75	3.30	26.00	4.30
7 1/2	24.00	2.60	24.50	3.40	26.50	4.40
8	25.00	2.70	26.00	3.60	28.00	4.70
9	_	_	28.25	4.05	30.50	5.30
9 1/2	_	_	29.50	4.25	31.50	5.60
10	_	_	30.50	4.50	32.50	5.90
11	_	_	33.00	5.00	35.50	6.50
11 1/4	_	_	33.75	5.10	36.00	6.60
11 1/2	_	_	34.50	5.20	37.00	6.75
12	_	_	36.00	5.40	38.00	7.00
14	_	_	50.00	6.30	53.00	8.10
16	_	_	_	_	60.50	9.20

# **™ Couplings & Accessories**



Bridge Clamp for Ducting Hoses 300 Stainless Worm Gear Band (For Tigerflex™ Counterclockwise Spiral Hoses)

\ - J-	-			/
Part Number	Size (in)	Size Range (in)	Weight Each (lbs)	Standard Carton
DCLPL250	2 1/2	2 3/8 - 2 3/4	0.086	200
DCLPL300	3	2 7/8 - 3 3/8	0.093	200
DCLPL400	4	3 1/2 - 4 1/2	0.130	200
DCLPL500	5	4 3/8 - 5 1/4	0.143	200
DCLPL600	6	5 1/4 - 6 1/4	0.167	200
DCLPL700	7	6 1/4 - 7 1/4	0.175	200
DCLPL800	8	7 3/8 - 8 3/8	0.207	100
DCLPL1000	10	9 1/4 - 10 1/4	0.242	100
DCLPL1200	12	11 1/4 - 12 1/4	0.284	100



Bridge Clamp for Ducting Hoses 300 Stainless Worm Gear Band (For Flexair™ Clockwise Spiral Hoses)

(		0.00	one of the contract of						
Part Number	Size (in)	Size Range (in)	Weight Each (lbs)	Standard Carton					
DCLPR250	2 1/2	2 3/8 - 2 3/4	0.086	200					
DCLPR300	3	2 7/8 - 3 3/8	0.093	200					
DCLPR400	4	3 1/2 - 4 1/2	0.130	200					
DCLPR500	5	4 3/8 - 5 1/4	0.143	200					
DCLPR600	6	5 1/4 - 6 1/4	0.167	200					
DCLPR700	7	6 1/4 - 7 1/4	0.175	200					
DCLPR800	8	7 3/8 - 8 3/8	0.207	100					
DCLPR1000	10	9 1/4 - 10 1/4	0.242	100					
DCLPR1200	12	11 1/4 - 12 1/4	0.284	100					



Aluminum Ducting Hose Menders (For URE-CL, URE-BK, UREH-CL, UREH-BK, VID-CL, and TMOD Series)

•	-	
Part Number	Size (in)	Weight Each (lbs)
DHM-AL600	6	0.28
DHM-AL800	8	0.38
DHM-AL1000	10	0.49
DHM-AL1200	12	0.60



Stainless Steel Ducting Hose Menders (For URE-CL, URE-BK, UREH-CL, UREH-BK, VID-CL, and TMOD Series)

Part Number	Size (in)	Weight Each (lbs)
DHM-SS600	6	0.40
DHM-SS800	8	0.54
DHM-SS1000	10	0.68
DHM-SS1200	12	0.76

Note: Ducting menders to be used in conjunction with two bridge clamps.

Because we continually examine ways to improve our products, we reserve the right to alter specifications or discontinue products without prior notice.

KFDHCA0119

# **Accessories Compatibility Chart**

G = Good- = Not Suggested

Cla	amp	Coupling			
DCLPR Series	DCLPL Series	DHM-AL Series	DHM-SS Series		
-	G	-	-		
-	G	-	-		
-	G	-	-		
-	G	-	-		
G	-	-	-		
-	G	-	-		
*	*	-	-		
G	-	G	G		
G	-	G	G		
G	-	G	G		
G	-	G	G		
G	-	G	G		
-	G	-	-		
-	G	-	-		
G	-	G	G		
	CLPR Series  G - * G G G G G	- G - G - G - G - G - G - G - G - G - G	DCLPR Series         DCLPL Series         DHM-AL Series           -         G         -           -         G         -           -         G         -           -         G         -           -         G         -           -         G         -           G         -         G           G         -         G           G         -         G           G         -         G           G         -         G           G         -         G           G         -         G           G         -         G           G         -         G           G         -         G           -         G         -           G         -         G           -         G         -           G         -         G           -         G         -           G         -         G           -         G         -           -         G         -           -         G         -           -		

For information on WGC Clamps, refer to standard KOA Coupling catalogs.

WGC-CS Series WGC-SS Series

### **Cuffed Ends**



- Available on HTNP2, URE-BK, URE-CL, UREH-CL, UREH-BK and VID-CL Series.
- Provides a smooth surface without wire helix interference for easy installation and a tighter
- Call for pricing and availability. Minimum order quantities may apply.

<sup>\*</sup> For SDH series use of WGC series clamps suggested

# **Compliance Footnotes for Flexair™ Catalog Products**

- 3A Material approved by 3-A Sanitary Standards, Inc. for multi-use plastic materials, number: 20-25, as product contact surfaces in equipment for production, processing and handling of milk and milk products.
- BSE/TSE The majority of the raw materials used in our formulations are not manufactured or derived from materials of animal origin. Nor do our products come into contact with materials of animal origin during processing. Our suppliers of raw materials have assured us their compounds exceed the relevant European Guidance on minimizing the Risk of Transmitting Animal Spongiform Encephalophy Agents Via Human and Veterinary Medical Products.
- FDA Material conforms to CFR title 21, parts 170-199. (03)
- MSHA Hose approved by the United States Department of Labor's Mine Safety and Health Administration as having met Part 18, Title 30 CFR, and the Interim Fire Criteria for Acceptance of Products Taken into Underground Mines as water transfer hose.
- Phthalate Free Manufactured from all phthalate free materials. (05)
- RoHS The product complies with the requirements of the EU directive 2002/95/EC which is (06)on the restriction of the use of certain hazardous substances in electrical and electronic
- UL The materials have been tested and conform to UL94 flame classification V-0.
- (80)USDA - Hose approved by the US Department of Agriculture for use in federally inspected meat and poultry plants.

## Chemical Resistance Guide Warning / !



The Chemical Resistance Guides shown on the following page is intended for general guidance only. The information contained therein is based upon tests we believe to be reliable, but the accuracy or completeness thereof is not guaranteed. No warranty is expressed or implied, as specific application parameters, such as temperature, pressure and chemical concentrations vary widely. Furthermore, use of these hoses for handling multiple chemical products, either singly or as a mixture, may introduce uncontrollable factors relating to chemical resistance.

Before using any hose, the user is responsible for determining the suitability of the hose for the intended application. Therefore, the user assumes all risk and responsibility for determining the suitability of any hose for handling any chemical or chemicals.

# **Chemical Resistance Guide**

Key: 1- GOOD RESISTANCE 2 - FAIR RESISTANCE 3 - POOR RESISTANCE - NO DATA

Transferred Material (@ 68°F)	Hose Material Construction							
	Neoprene	PP	PVC	Silicone	TPR	TPU (Ester)	TPU (Ethe	
Acetic Acid (30%)	2	1	1	1	1	3	-	
Acetone	2	1	3	-	1	2	3	
Acetylene	2	-	1	1	-	1	_	
Aniline (Aminobenzene)	3	1	2	<u>.</u>	1	3	_	
Benzene	3	3	3	3	3	2	3	
Boric Acid	3	1	1	1	1	3	1	
Bromine	3	3	3	3	ı	3	'	
					-		-	
Butane	1	-	-	3	1	1	-	
Calcium Chloride	-	1	1	1	1	2	1	
Carbon Dioxide	1	-	-	1	1	-	1	
Carbon Monoxide	1	-	1	1	1	1	1	
Carbon Tetrachloride	3	3	3	3	-	2	3	
Chlorine, Dry	2	3	2	-	3	3	-	
Chlorine, Wet	3	3	3	-	3	3	-	
Chloroform (Trichloromethane)	3	-	3	3	3	3	-	
Chromic Acid (25%)	3	3	-	2	-	3	3	
Citric Acid	1	1	1	1	1	3	1	
Diethylene Glycol	1	-	1	1	-	-	-	
Ethyl Alcohol (Ethanol)	1	1	1	1	1	-	2	
Ethyl Chloride	2	-	3	3	3	3	_	
Ethylene Glycol	1	1	1	1	1	1	1	
				•		ı		
Formaldehyde	-	2	3	-	-	-	-	
Formic Acid (10%)	<del>-</del>	1	<del>-</del>	1	1	3	3	
Glycerine	1	1	1	1	1	1	1	
Heptane	3	-	2	3	3	1	-	
Hexane	-	-	2	3	2	-	-	
Hydrogen	1	-	1	-	1	1	-	
sobutyl Alcohol	1	-	1	1	-	-	1	
Isooctane	-	-	1	-	-	1	-	
Isopropyl Alcohol	-	-	1	-	-	-	1	
Kerosene	-	_	3	3	3	1	1	
Methyl Ethyl Ketone (MEK)	3	2	3	3	1	2	2	
Methane	1	-	1	3	<u>.</u>	-	_	
Methyl Alcohol	1	1	2	1	_	2		
	3	2	3	3	3	3		
Methylene Chloride	3						-	
Naptha	-	-	3	3	2	1	2	
Napthalene	3	3	3	3	2	-	1	
Natural Gas	1	-	-	1	-	1	-	
Nitric Acid (10%)	1	2	1	1	1	3	-	
Nitrogen	-	-	-	-	-	-	-	
Nitrous Oxide	-	-	1	-	-	1	-	
Oleic Acid	3	2	1	3	1	3	1	
Oleum	3	-	3	-	3	3	-	
Ozone	2	-	2	1	1	-	1	
Paraffin	_	_	1	_	_	_	1	
Perchloroethylene	3	3	3	2	3	-	-	
Propane Gas	-	-	1	-	3	1		
		1					1	
Salt/Sea Water	1	1	1	1 -	1	2	1	
Sodium Hydroxide (10%)	1	1	2		1	2	-	
Sodium Hydroxide (50%)	1	1	3	-	1	3	-	
Sodium Hypochlorite (10%)	-	1	-	-	1	2	2	
Sulfuric Acid (10%)	1	1	-	3	1	2	-	
Sulfuric Acid (50%)	3	1	3	3	2	3	-	
Tetrahydrofurane	3	3	3	-	1	3	-	
Trichloroethylene	3	3	3	-	3	2	3	
Turpentine	3	3	2	3	3	-	3	
Urea	1		-	-	1	-	-	
Vinegar	2	-	1	1	1	-	1	
Xylene	3	3	3	3	3	-	3	

# **Cautionary Statement**

All Products sold and distributed by Kuriyama of America, Inc. are in the nature of commodities and they are sold by published specifications and not for particular purposes, uses or applications. Purchaser shall first determine their suitability for the intended purposes, uses or applications and shall either conduct its own engineering studies or tests, or retain qualified engineers, consultants or testing laboratories and consult with them before determining the proper use, suitability or propriety of the merchandise or Products for the intended purposes, uses or applications.

Kuriyama of America, Inc. ("Seller") does not recommend the Products for any particular purpose, use or application, and the Purchaser or user thereof shall assume full responsibility for the suitability, propriety, use and application of the Products. Purchaser shall follow all instructions contained in Seller's catalogs, brochures, technical bulletins and other documents regarding the Products. The Products, including but not limited to, hose, tubing or couplings, may fail due to the use or conveyance of substances at elevated or lowered temperatures or at excessive pressure, the conveyance of abrasive, injurious, flammable, explosive or damaging substances.

Hose or tubing used in bent configurations will be subjected to increased abrasion. Hose clamps or couplings may loosen after initial installation and all sections of hose and tubing including connections, couplings, clamps, conductivity and bonding should be inspected frequently, regularly and consistently, and should be replaced, adjusted or re-tightened for the avoidance of leakage, for the prevention of injuries or damages, and for general safety purposes. Except as indicated in its Limited Warranty, Seller shall not be liable or responsible for direct or indirect injuries or damages caused by or attributed to the failure or malfunction of any Products sold or distributed by it.

Purchasers or users of the Products should frequently and consistently undertake inspections and protective measures with respect to the use and application of Products, which should include the examination of tube and cover, conditions of the hose or tubing, and the identification, repair or replacement of sections showing cracking, blistering, separations, internal and external abrasions, leaking or slipped couplings or connections and make proper proof tests.

# **Limited Warranty**

The Products sold or distributed by Seller are warranted to its customers to be free from defects in material and workmanship at the time of shipment by us, subject to the following provisions. ALL WARRANTY CLAIMS SHALL BE MADE WITHIN SIX (6) MONTHS AFTER SELLER SHIPPED THE PRODUCTS. SELLER'S LIABILITY HEREUNDER IS LIMITED AT SELLER'S EXCLUSIVE DISCRETION, TO 1) THE PURCHASE PRICE OF ANY PRODUCTS PROVING DEFECTIVE; 2) REPAIR OF ANY DEFECTIVE PRODUCT OR PART THEREOF; OR 3) REPLACEMENT OF ANY DEFECTIVE PRODUCT OR PART UPON ITS AUTHORIZED RETURN TO SELLER.

THIS WARRANTY IS IN LIEU OF AND EXCLUDES ALL OTHER WARRANTIES, EXPRESSED, IMPLIED, STATUTORY, OR OTHERWISE CREATED UNDER APPLICABLE LAW INCLUDING, BUT NOT LIMITED TO, THE WARRANTY OF MERCHANTABILITY AND THE WARRANTY OF FITNESS FOR A PARTICULAR PURPOSE. IN NO EVENT SHALL SELLER OR THE MANUFACTURER OF THE PRODUCT BE LIABLE FOR SPECIAL, INCIDENTAL, OR CONSEQUENTIAL DAMAGES, INCLUDING LOSS OF PROFITS, WHETHER OR NOT CAUSED BY OR RESULTING FROM THE NEGLIGENCE OF SELLER AND/OR THE MANUFACTURER OF THE PRODUCT, UNLESS SPECIFICALLY PROVIDED HEREIN. IN ADDITION, THIS WARRANTY SHALL NOT APPLY TO ANY PRODUCTS OR PORTIONS THEREOF WHICH HAVE BEEN SUBJECTED TO ABUSE, MISUSE, IMPROPER INSTALLATION, MAINTENANCE, OR OPERATION, ELECTRICAL FAILURE OR ABNORMAL CONDITIONS, AND TO PRODUCTS WHICH HAVE BEEN TAMPERED WITH, ALTERED, MODIFIED, REPAIRED, REWORKED BY ANYONE NOT APPROVED BY SELLER, OR USED IN ANY MANNER INCONSISTENT WITH THE PROVISIONS OF THE "CAUTIONARY STATEMENT" ABOVE OR ANY INSTRUCTIONS OR SPECIFICATIONS PROVIDED WITH OR FOR THE PRODUCT.

09/17/18 REV

#### **Distributed by:**

Kuriyama of America, Inc.

Headquarters, Sales Office and Warehouse Location 360 E. State Parkway, Schaumburg, IL 60173-5335 Phone: (847) 755-0360 Toll-free FAX: (800) 800-0320 International FAX: (847) 885-0996

Web Site: www.kuriyama.com E-Mail: sales@kuriyama.com















CTPAT

# CONTACT OUR SALES/WAREHOUSE LOCATIONS BELOW WHICH SERVE YOUR AREA

SOUTHWEST WAREHOUSE KURIYAMA OF AMERICA, INC. HOUSTON 200 PORTWALL STREET, SUITE 100 HOUSTON, TX 77029 Phone: (713) 674-8212 Toll Free Phone: (800) 501-6808 FAX: (713) 674-5214 Toll Free FAX: (800) 800-5214

WESTERN WAREHOUSE KURIYAMA OF AMERICA, INC. SANTA FE SPRINGS 10749 SHOEMAKER AVENUE SANTA FE SPRINGS, CA 90670-4039 Phone: (562) 941-4507 FAX: (562) 941-8940 Toll-Free FAX: (800) 326-8940

SOUTHEAST WAREHOUSE FORTNEY SALES CO., INC. 4221 CANTRELL ROAD NW ACWORTH, GA 30101 PHONE: (770) 427-6528 FAX: (770) 423-9249 Toll Free FAX: (800) 423-9249 Web Site: www.fortneysales.com E-Mail: sales@fortneysales.com

EASTERN WAREHOUSE
EASTERN RUBBER & PLASTICS CO., INC.
100 GOLDMAN DR.
PLUMSTED INDUSTRIAL PARK
CREAM RIDGE, NJ 08514
Phone: (609) 758-0100
FAX: (609) 758-0102
Toll Free FAX: (800) 445-7138
Web Site: www.easternrubber.com
E-Mail: sales@easternrubber.com

#### **IN CANADA:**

KURI TEC CORPORATION
140 ROY BOULEVARD
BRANTFORD, ONT, CANADA N3R 7K2
Phone: (519) 753-6717
FAX: (519) 753-7737
Web Site: http://www.kuritec.com
E-Mail: sales@kuritec.com

#### **IN MEXICO:**

KURIYAMA DE MÉXICO S DE RL DE CV AV JOSE PALOMO MARTINEZ NO 520-20 BODEGA 5 PARQUE INDUSTRIAL OMOLAP APODACA, N.L. CP:66633, MÉXICO Telefonos: (81) 1086-1870 O 71 Lada sin Costo 01 800 822 52 00 FAX: (81) 1086-1869 Internet: www.kuriyama.com Correo Electronico: ventas@kuriyama.com

